
## ESCAPE ROOM ESCAPEROOM MATH



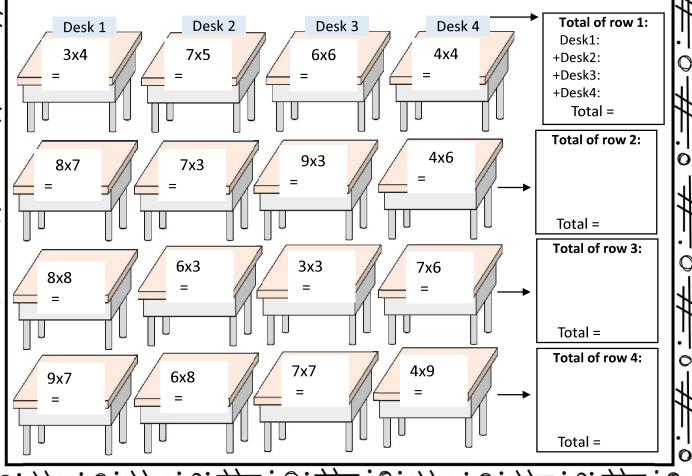
1.045 +0.843





ESCAPE THE SCHOOL CASE OF THE ROBOTS

o.<del>//-</del>.o.<del>//-</del>.o.<del>//-</del>.o.<del>//-</del>.o.<del>//-</del>. ROBOT TAKEOVER - MATH ESCAPE ROOM SCHOOL You are sitting in class, just watching the clock and waiting for the last few hours of school to pass by. It is the end of the school year and nearly the start of the long break. Think of all the things you can get up to during the weeks you will have off - swimming, sleeping in, watching TV, - sounds great! Suddenly the loudspeaker crackles... Evil laugher is followed by a cold voice – "I have taken over the school with the help of the math teacher and dispatched my robots." - you recognise that voice... oh no, it sounds like the technology teacher! The voice continues, "As you aware, the end of the school year is almost here... OR IS IT?!... we both think you need to stay at school and learn more math over the holiday break. Our robots will keep you from leaving... the only way to stop them is by proving O your math ability by solving a series of math problems... you will never leave... ahhahaha." A robot suddenly rolls into the classroom and blocks the door. It then starts loudly speaking math riddles and problems! Ohh no – it's your worst nightmare – an evil math-speaking robot! The loudspeaker crackles to life again. "In your classroom we have hidden a chest – in this chest we have locked away a special remote control allowing you to control the robot at your door." Your first challenge is to figure out how to unlock this chest and get the remote control! You look around the room and notice a chest with a large padlock closing it shut. Your first task is to figure out the combination to this lock so you can get the remote to control the robot. When you figure out the answer to each clue, come back here to record the answers. MAP CLUE: **Lock Combination ROBOT DRONE** SHUTDOWN CODE WORD: Row 1 Row 4 Row 3 **ROBOT PASS-PHRASE** STAFF-ROOM Staff-room door code: O Q1: Q2: Q3: Q4: Q7: Q5: Q6: Hack the robot control system · O· <del>/ ·</del> · O· <del>/ · ·</del> O· <del>/ · ·</del> O· <del>/ ·</del> · O· <del>/ ·</del>



## o.#.o.#.o.#.o.#.o.#.o.#.o.#.o

## ESCAPE THE CLASSROOM - ROBOT GUARD!



An annoying talking robot is blocking the classroom door and won't let you pass. You have found the remote control to this robot and on it is one big red button. You point the remote at the robot and press the button.

The robot goes silent for a few seconds... it then starts a low, mechanical laugh "... Ha. Ha. – Well done, you found the remote, but it will take more than that to get past me. I will only let you pass if you tell me what the pass-phrase is. To find this pass-phrase you must first answer a series of math questions and match them to these numbers." A piece of paper with a row of numbers then starts printing out from the robot's chest as the robot starts asking its math questions.

Work out the answers to each math word problem and then match the letters to the numbers below to find the robot pass-phrase.

122 3:05 7 23 12

122 3:05 72

230 3.49 12 3:05

There were seven robots. Three of the robots had five circuit boards each, and the other four had two circuit boards. How many circuit boards do all the robots have combined?

A=

A robot had 326 screws holding it together. 132 were on its body, 72 were on his arms and legs. The rest of the screws were on its face. How many screws did the robot have on its face?

M=

The amount of robots in the city is doubling every month! How many months does it take to go from 1 robot to 100 robots?

T=

Katie was a robot who ran out of battery power at 11:15am. It took her 3 hours and 50 minutes to fully recharge. What time was Katie the robot back to full power?

E

Once there was a glorious robot king. He had 9 human servants who each spent 4 hours in a row, one at a time, polishing his fabulous metal body. They each did this twice a week. How many hours a week was the robot king being polished for?

N=

Tim the robot was sad because his robot arm was very heavy and was difficult to move. It weighed 6.23kg. Sam the robot maker helped Tim and gave him a new arm that was 2.74kg lighter than his old arm. How heavy was his new arm?



0

There are 72 cans of oil and 6 robots. How many cans of oil does each robot get?

L=

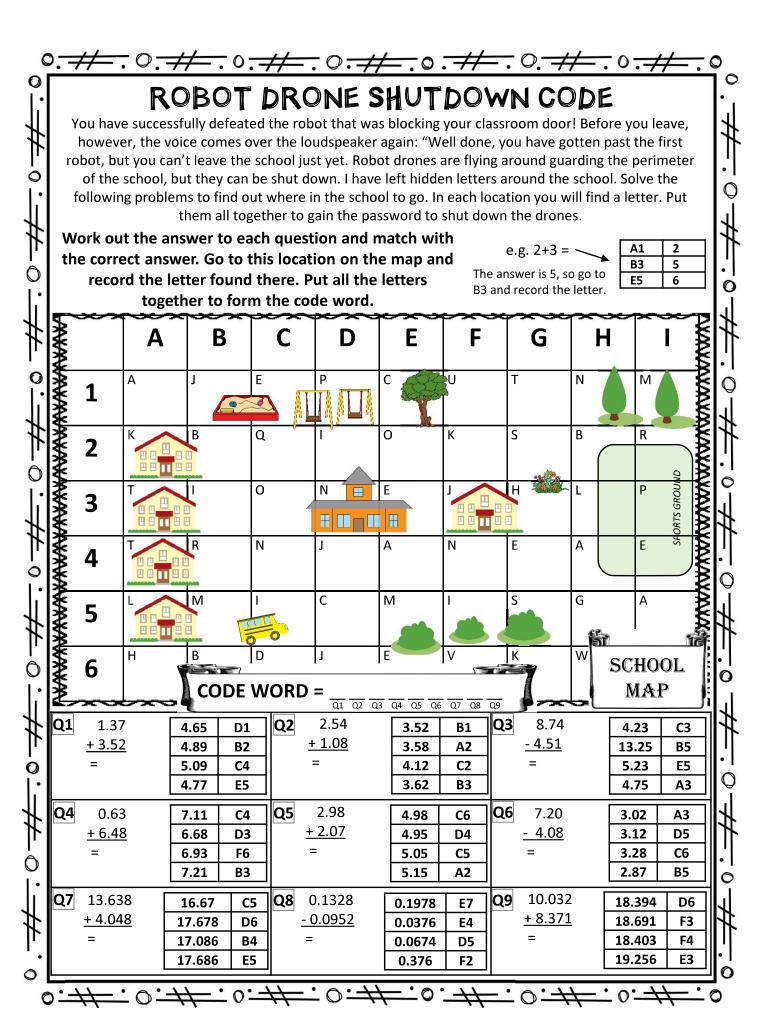
There were 6 robots in the robot shop.

Three of them bought a new arm for \$10. They all bought new robot laser eyes for \$20, and two of them bought a robot booster flyer pack for \$40.

How much money did they spend

altogether at the robot shop?





mainframe computer, which is located in the staff-room!"

Upon reaching the staff-room you find the door locked with a complicated lock system. You then notice a bunch of numbers scrawled all over the door. Ohh noo, you groan to yourself - more math problems!

Work out what the mean, mode, or median is for each set of numbers and match it to the right question on the door. This will unlock it.

The **mean** is the "average." Add up The "**median**" is the "middle" value all the numbers and then divide the answer by the number of numbers.

e.g. 1, 2, 2, 4, 6 Add together (1+2+2+4+6)=15Divide by amount of numbers = 5  $15 \div 5 = 3$ 

in the list of numbers. First list the numbers from smallest to largest, and the median is the number in the middle of the list.

e.g. 1, 2, 7, 15, 32 The median is 7 because it is the middle number.

The "mode" is the value that occurs most often in a set of numbers.

0

e.g. 8, 4, 6, 3, 8, 8, 10

The mode is 8, because it occurs the most often (3 times).

Q1 11, 6, 1, 3, 9 Mean=

Q2 1, 4, 8, 3, 3, 5, 7 Mode=

Q3 1, 2, 8, 9, 12, 17, 21 Median=

STAFF-ROOM Q1: mean =Q2: mode = Q3: median = Q4: mean =Q5: mode = Q6: median = Q7: median = mean = mode =

Q4 2, 16, 12, 1, 10, Mean=

**Q5** 11, 41, 12, 8, 19, 11, 37, 11, 19, 11, 8. Mode=

Q6 124, 24, 24, 26, 88, 48, 82. Median=

**Q7.** 2, 8, 10, 8, 9, 16, 17.

0.<del>//.</del> 0.<del>//.</del> 0.<del>//.</del> 0.<del>//.</del> 0.<del>//.</del> 0.<del>//.</del> 0.

Mode=

Median =

Mean =

HACK THE CO	MPUTER: I	ROBOT CO	NTROL CO	DE!				
You bust into the staff-roor								
yourself – I just need to enter get to the computer, howeve	r, you notice the scree	n is locked. Attached to	o the computer is a note	e which				
reads, "To unlock the compute bunch of symbols and more e	•							
on the computer and you nee	•		•	•				
olve the equations and the			wers on the compute	er screer				
There was half of a cake	How to multiply left. James ate half of v		uch cake did James eat?					
<u> </u>	the top numbers togethe		$\frac{\times 1}{1} = \frac{1}{1}$ James ate a	,				
2 2 2×2 Multiply th	e bottom numbers toge	ther (denominators). 2	x 2 4 of the c	ake				
				1				
				11				
<u> 12</u>		<u> 14</u>						
20	9	50	45					
<u> </u>		<u> </u>	<u> </u>					
15	42	6	8	ノ				
			$\vec{r}$					
$\overline{}$		$\Box$						
	Ш	$\succeq$						
$\frac{1}{2} \times \frac{1}{3} = \frac{1 \times 1}{2 \times 3} \longrightarrow \frac{3}{4}$	$x \frac{1}{2} = \frac{3 \times 1}{4 \times 2} =$	$\frac{2}{2} \times \frac{1}{2} =$	$\frac{3}{5} \times \frac{2}{3} =$					
4	2 4 x 2	3 3	5 3					
$\overline{}$	(° °)							
			r II					
$\frac{7}{10} \times \frac{2}{5} = \frac{4}{5}$	$x \frac{3}{4} =$	$\frac{5}{6} \times \frac{5}{7} =$	$\frac{8}{9} \times \frac{3}{5} =$					

Once the codeword has been inputted the robot drones will shutdown meaning you can escape the school for the holidays!

CODE WORD = \_

## EXTENSION: ROBOT CONTROL CODE!

You enter the robot drone shutdown code word on the computer and all the robot drones shut down around the school. Yay! — you are able to have a holiday break this year!

You are just about to leave the staff-room when the technology and math teachers enter. "Well done, you managed to solve the clues, defeat my robots, and escape the school. We have one final challenge for you. If you can solve this puzzle then we will grant you one dream holiday — anywhere in the world!"

DIRECTIONS: Fill in each circle with a number from the number bank. Each number can only be used once. Each set of three circles which connect to the middle circle must have numbers which add up to the middle number (57).

